UNIVERSITY OF AGRICULTURAL SCIENCES, BENGALURU & INDIAN METEOROLOGICAL DEPARTMENT



GRAMIN KRISHI MAUSAM SEWA AMFU, OFRS, NAGANAHALLI, MYSURU - 570003



Date:14-03-2025

AGRO-ADVISORY BULLETIN FOR MANDYA DISTRICT

Issued jointly by, UAS, Bengaluru & Indian Meteorological Department

Past '	Weat	ther	Data
--------	------	------	------

Parameter	11.03.2025	12.03.2025	13.03.2025	14.03.2025
Rainfall (mm)	0	0	0	0
Max. Temp. (°C)	34	34.6	34.6	36.4
Min. Temp. (°C)	18.3	20.4	19.6	20.4
Sky condition (Octas)	4	4	4	6
Relative humidity (%) 0830 hours	72	73	79	86
Relative humidity (%) 1730 hours	-	44	53	33
Wind Speed (km/h)	4	4	6	0
Wind Direction	50	320	50	0

Weather forecast for the next five days (From 15-03-2025 to 19-03-2025)							
Parameter	15.03.2025	16.03.2025	17.03.2025	18.03.2025	19.03.2025		
Rainfall (mm)	0	0	0	0	0		
Max. temp (°C)	36	36	36	36	36		
Min.Temp (°C)	20	20	20	20	20		
Sky condition (Octas)	2	2	3	2	3		
Relative humidity (%) 0830 hours	87	86	82	84	84		
Relative humidity (%) 1730 hours	26	28	28	34	27		
Wind Speed (kmph)	10	8	8	8	10		
Wind Direction	243	249	217	238	210		

Forecast Summary

As forecast received from IMD, cloudy sky with no rainfall may be expected from 15.03.2025 to 19.03.2025 in Mandya district. The day temperature is expected to be 36°C & night temperature is expected to be 20°C. The relative humidity in the morning hours is expected to be 82-87% & afternoon relative humidity is expected to be in the range of 26-34% Wind speed expected to be 8-10 km/hr.

SMS Advisory

A forecasted temperature for the next five days is 36°C. Farmers should irrigate crops adequately and use mulching to conserve soil moisture. Provide shade and sufficient drinking water for livestock to prevent heat stress. Ventilation in polyhouses and shaded structures for horticultural crops will help minimize heat-related damage.

Recommendations to the farmers:-							
Crop	Pest/Disease	Damage symptoms	Control measures				
General Advisory	γ :						

- No rainfall for the next 5 days will increase soil moisture loss, so irrigation at proper intervals is essential to prevent drought stress.
- **Mulching** with straw, dry leaves, or plastic mulch will help retain soil moisture and reduce evaporation losses.
- **Pest and Disease Monitoring**: Dry conditions favor **thrips, mites, aphids**, and other sucking pests—regularly monitor crops and use biological or recommended chemical controls if necessary.
- **Drip Irrigation or Sprinkler System**: Efficient water management through **drip or sprinkler irrigation** is advised to optimize water usage.
- **For Harvested Crops**: Proper drying and moisture management should be ensured before storage to prevent fungal and insect infestations.

XX/ 41 1 1 1	•	
Weather based adv	risory	
Crop	Stage	Advisory
Paddy	Nursery to	Frequent light irrigation is necessary to maintain moisture.
	transplanting	Use alternate wetting and drying irrigation to optimize water
		use. Provide shade to nursery beds to reduce heat stress.
Maize	Vegetative stage	Apply irrigation at regular intervals to prevent moisture
		stress. Mulching with crop residues will help in conserving
		soil moisture. Avoid heavy irrigation to prevent waterlogging.
Tomato	Vegetative stage	High temperature can lead to flower drop. Apply light
		irrigation during early morning or evening hours. Mulching is
		recommended to maintain soil moisture.
Cabbage,	Harvesting stage	Harvest crops early in the morning to avoid heat stress. Store
Cauliflower		harvested produce in a cool and shaded area to maintain
		freshness.
Bean, Field Bean	Harvesting stage	Complete harvesting before peak temperatures to maintain
		quality. Sun-dry harvested produce properly to avoid fungal
		infection due to humidity changes.
Chilli	Fruit formation	High temperatures can cause fruit drop. Maintain proper
	stage	irrigation and mulch around plants to reduce soil temperature
		and moisture loss. Provide shade nets if required.
Banana	Fruit development	Frequent light irrigation is needed to prevent fruit shrinkage.
	stage	Apply organic mulches to retain soil moisture. Provide
		support to prevent plant lodging due to heat stress.
Vegetable crops	Various stages	Ensure adequate irrigation. Use mulching to reduce soil
		temperature. Monitor crops for pests such as mites and thrips,
		which increase under high temperatures.

Livestock,	Livestock, Poultry, and Sericulture Advisory (No Rainfall & High Temperature					
Sector	Weather-Based Advisory					
Livestock	Ensure proper shade and ventilation in animal sheds. Provide ample clean drinking					
	water. Avoid grazing during peak heat hours. Provide mineral supplements to prevent					
	heat stress.					
Poultry	High temperatures may lead to heat stress, affecting egg production and bird health.					
	Maintain proper ventilation in poultry sheds. Provide cool drinking water with					
	electrolytes. Reduce feed quantity in the daytime and provide more during cooler					
	hours.					
Sericulture	High temperatures can stress silkworms. Maintain humidity by sprinkling water in					
	rearing rooms. Provide proper aeration and shade to protect mulberry plants from heat					
	stress.					

Moisture Conservation Practices and Summer Ploughing Advisory						
Practice	Weather-Based Advisory					
Mulching	Apply dry leaves, paddy straw, or organic waste around plants to reduce					
	evaporation losses and soil temperature.					
Summer Ploughing	Since rainfall is absent, conduct deep summer ploughing to expose soil-borne					
	pests and improve aeration. It also helps in better moisture retention for the					
	next season.					
Irrigation	Follow drip irrigation or sprinkler irrigation to conserve water. Irrigate during					
Management	early morning or evening hours to minimize evaporation losses.					
Shading Measures	For young plants and nurseries, use shade nets or temporary structures to					
	reduce direct heat impact.					

Sugarcane trash management

- **Composting:** Convert trash into organic manure.
- ➤ **Mulching:** Use as mulch to conserve moisture and suppress weeds.
- ➤ **Bio-decomposer:** Spray bio-decomposers (e.g., *Trichoderma*, *Pseudomonas*) on trash piles to accelerate decomposition.
- **Soil Incorporation:** Shred and plow trash into the soil.
- **Vermicomposting:** Use in vermiculture for nutrient-rich compost.
- ➤ Animal Bedding: Use for livestock, later as manure.
- **Avoid Burning:** Opt for sustainable disposal methods.

Recommendation to farmers

Crop specific advisory:

Crop specific au	visory.	
Crop	Stage	Advisory
Cabbage diamond back moth	Head stage	 Spray DDVP 76 EC. @0.5 ml./lit water in nursery. 15 days before transplanting around the main field and every 25 rows of cabbage one row of mustard sowing, 15 to 20 days after cabbage planting another row of mustard sowing. Mustard as trap crop. Spray on mustard with 0.5 ml. DDVP in a lit. water. During head formation, spray 5 per cent NSKE. Birdpurches may be provided to attract predatory birds.
Chilli	Vegetative	

Tomato whiteflies	Fruiting stage	Spray 1.0ml.Oxydemeton methyl 25 EC in a lit. water.
Bean Pod borer	Pod formation stage	Spray 2.0 ml. Malathion 50 EC./ lit. water .
Tomato Early and late blight of tomato	Fruiting stage	For late blight of tomato 15 days prior to transplanting Trichoderma and Pseudomonas enriched compost may be incorporated to the soil. For early blight control spray 2.0 g. Mancozeb 75 WP OR 2.0 g. Maneb OR 2.0 g. Metalaxyl- MZ 72WP. OR 2.0 g. Dimethomorph + polyram/lit. water. For control of late blight spray 2.0 g. Metalaxyl - MZ 72WP. OR 2.0 g. Fosetyl al 80 WP OR 2.0 g. Dimethomorph + polyram in a lit. water, 5 weeks after transplanting. Repeat the spray 7th, 9th and 11th weeks after transplanting. 200- 250 lit. spray solution required/acre/spray.
Banana Leaf spot (sigatoka)	Fruit development	In endemic areas grow resistant banana variety - Sakkare bale. At the time of planting the rhizomes may treated with any one of the Fungicides /lit. water a)Propiconozole 25 EC 1.0 ml. b)Theiophenate methyl 70 Wdiv 1.0 g. c)Carbendazim 50 Wdiv 1.0 g. d)Metham Sodium (Vapom) - 1.0 g. In Mashy area provide drainage.
Field bean pod borer	Pod development	Dust 10 kg. Fenvalrate 0.4 D. OR Malathion 5 D. per acre during morning hours.

Block level weather forecast (From 15-03-2025 to 19-03-2025)							
Krishnarajpet							
Parameter	15.03.2025	16.03.2025	17.03.2025	18.03.2025	19.03.2025		
Rainfall (mm)	0	0	0	0	0		
Max. temp (°C)	32.9	31.9	34.6	35	35.1		
Min.Temp (°C)	19.2	20.6	20.9	20.5	20.2		
Sky condition (Octas)	6	7	3	2	2		
Relative humidity (%) 0830 hours	82.9	84.6	85.7	88.9	89.8		
Relative humidity (%) 1730 hours	37.1	38	25.5	27.4	24.8		
Wind Speed (kmph)	11.4	5.6	4.1	6.2	3.6		
Wind Direction	77.3	75.1	322.2	263.3	264.3		

Maddur							
Parameter	15.03.2025	16.03.2025	17.03.2025	18.03.2025	19.03.2025		
Rainfall (mm)	0	0	0	0	0		
Max. temp (°C)	33.1	33.2	35.9	36.4	36.4		
Min.Temp (°C)	19.6	21	20.8	20.5	20.5		
Sky condition (Octas)	6	7	4	2	2		
Relative humidity (%) 0830 hours	87.9	89.6	85.1	95.5	81		
Relative humidity (%) 1730 hours	40.7	36.6	28.1	29.2	27.2		
Wind Speed (kmph)	7.5	3.8	2.9	5.6	4.7		
Wind Direction	73.3	73.3	240.2	230.2	237.5		

Malvalli							
Parameter	15.03.2025	16.03.2025	17.03.2025	18.03.2025	19.03.2025		
Rainfall (mm)	0	0	0	0	0		
Max. temp (°C)	32.8	33.6	36.1	36.7	36.7		
Min.Temp (°C)	20.1	21.2	21.2	21.2	21.1		
Sky condition (Octas)	6	6	3	2	2		
Relative humidity (%) 0830 hours	86.9	88.4	87.7	95.1	86.1		
Relative humidity (%) 1730 hours	41.9	37.5	27.3	28.3	25.9		
Wind Speed (kmph)	8	4	3.3	6	4.9		
Wind Direction	71.6	84.8	229.4	237.2	234		

Mandya						
Parameter	15.03.2025	16.03.2025	17.03.2025	18.03.2025	19.03.2025	
Rainfall (mm)	0	0	0	0	0	
Max. temp (°C)	33.2	32.9	35.4	36	36	
Min.Temp (°C)	19.4	20.8	20.9	20.8	20.6	
Sky condition (Octas)	6	7	4	2	2	
Relative humidity (%) 0830 hours	88.7	89.1	89.7	94.3	88	
Relative humidity (%) 1730 hours	40.2	37.2	29	29.2	25.9	
Wind Speed (kmph)	9.4	4.7	3.3	6.8	5.4	
Wind Direction	67.4	67.4	263.7	244.8	250.3	

Nagamangala						
Parameter	15.03.2025	16.03.2025	17.03.2025	18.03.2025	19.03.2025	
Rainfall (mm)	0	0	0	0	0	
Max. temp (°C)	32.8	32.1	34.9	35.2	35.2	
Min.Temp (°C)	18.7	20.2	20.6	20.2	20	
Sky condition (Octas)	6	7	4	2	2	
Relative humidity (%) 0830 hours	85.1	87.8	86.6	90.6	82	
Relative humidity (%) 1730 hours	37	38	25.6	28.9	23	
Wind Speed (kmph)	9.1	4.3	2.4	6.6	3.4	
Wind Direction	80.9	110	296.6	247.6	238	

Pandavapura						
Parameter	15.03.2025	16.03.2025	17.03.2025	18.03.2025	19.03.2025	
Rainfall (mm)	0	0	0	0	0	
Max. temp (°C)	33	32.6	35.2	35.8	35.7	
Min.Temp (°C)	19.5	20.8	20.9	20.9	20.5	
Sky condition (Octas)	6	7	4	2	3	
Relative humidity (%) 0830 hours	86	88.1	90.3	92.8	87.8	
Relative humidity (%) 1730 hours	41.6	39.3	28.5	29.8	25.4	
Wind Speed (kmph)	10.5	5	3.6	7	5.2	
Wind Direction	67.8	69	110	248.7	254	

Shrirangapattana						
Parameter	15.03.2025	16.03.2025	17.03.2025	18.03.2025	19.03.2025	
Rainfall (mm)	0	0	0	0	0	
Max. temp (°C)	33.1	32.8	35.4	36	36	
Min.Temp (°C)	19.7	21	21.4	21.2	21	
Sky condition (Octas)	6	7	4	2	3	
Relative humidity (%) 0830 hours	86.1	89.3	89.2	92.7	94.4	
Relative humidity (%) 1730 hours	41.9	39.8	28.8	29.4	26.2	
Wind Speed (kmph)	10	5.4	3.7	7.1	5.6	
Wind Direction	64.3	70.3	258.7	246	243.4	

- Download "**DAMINI**" app to get early warning on lightening and take precautions based on the alert given by the application.
- ➤ Kindly download "MAUSAM" APP for location specific forecast & warning &"MEGHDOOT" APP for Agromet advisory
- This information is available in the website: mausam.imd.gov.in

For any information farmers can contact **Dr.C.Ramachandra**, Senior Farm Superintendent/ **Dr. Sumanth Kumar.G.V**, Technical officer over phone No.0821-259126/ 9535345814.

AMFU of IMD, Naganahalli, Mysuru

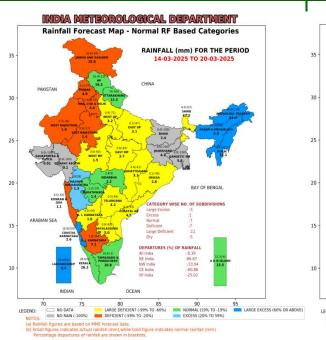
वास्तविकवर्षातथाविस्तारितअवधिपूर्वानुमान Realized Rainfall and Extended Range Forecast (वर्षाऔरतापमान) (Rainfall and Temperature)

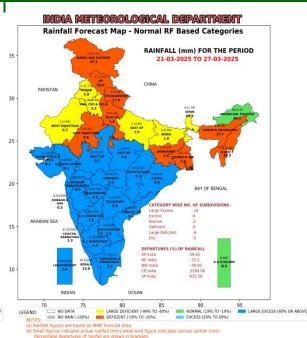
Realized Rainfall (27thFebruary to 12th March, 2025) पारत मोसम विज्ञान विभाग India Meteorological Department जल मोसम विज्ञान प्रभाग, नई दिल्ली Hydromet Division, New Delhi SUBDIVISION RAINFALL MAP Week: 27-02-2025 to 05-03-2025 ALL INDIA Actual Normal % Open 11.8 1.9 522% | Legand | Legand | Legand | Legand | Legand Darkinet (89% to 40%) | March | Legand | Legand | Legand | Legand | Legand Darkinet (89% to 40%) | March | Legand | Legand | Legand | Legand Darkinet (89% to 40%) | March | Legand | Legand | Legand Darkinet (89% to 40%) | March | Legand | Legand | Legand Darkinet (89% to 40%) | March | Legand | Legand | Legand Darkinet (89% to 40%) | March | Legand | Legand | Legand Darkinet (89% to 40%) | March | Legand | Legand Darkinet (89% to 40%) | March | Legand | Legand Darkinet (89% to 40%) | March | Legand | Legand Darkinet (89% to 40%) | March | Legand | Legand Darkinet (89% to 40%) | March | Legand | Legand Darkinet (89% to 40%) | March | Legand | Legand Darkinet (89% to 40%) | March | Legand Darkinet



Extended Range Forecast System

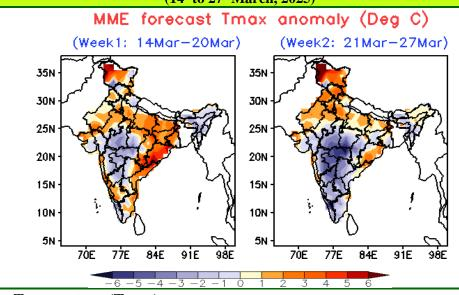
Rainfall forecast maps for the next 2 weeks (IC- 12thMarch,2025) (14thto 27thMarch, 2025)





- Week1(14.03.2025 to 20.03.2025):Rainfall is likely to be above normalover North East India. Rainfall activity is also likely over Jammu & Kashmir, Himachal Pradesh, Uttarakhand, Kerala, coastal Karnataka and coastal regions of Tamil Nadu.
- Week 2 (21.03.2025 to 27.03.2025):Rainfall is likely to be above normalover Kerala, Tamil Nadu and Karnataka.Rainfall activity is also likely over Jammu & Kashmir,Himachal Pradesh, Uttarakhand, North East India, Maharashtra, Telanganaand some parts of Chhattisgarh and Odisha.

Maximum and Minimum temperature anomaly (°C) forecast for the next 2 weeks (IC- 12thMarch,2025) (14thto 27thMarch, 2025)

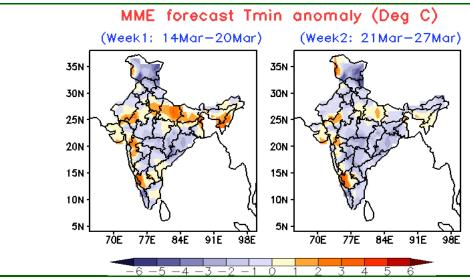


Maximum Temperature (Tmax)

• Week 1 (14.03.2025 to 20.03.2025): Maximum temperature is likely to be above normal over most parts of North West India, East India, Konkan-Goa, Karnataka and States along

East coast and below normal over Central India.

• Week 2 (21.03.2025 to 27.03.2025): Maximum temperature is likely to be above normal over most parts of North West India and many parts of East India. However, it is likely to be below normal over Central India, West India and South India.



Minimum Temperature (Tmin)

- Week 1 (14.03.2025 to 20.03.2025): Minimum temperature is likely to be below normal over Central India, Jammu & Kashmir and Odisha. However, it is likely to be above normal over many parts of North West India, North East India, Gujarat, Madhya Maharashtra and Karnataka.
- Week 2 (21.03.2025 to 27.03.2025): Minimum temperature is likely to be below normal over most parts of the country. However, it is likely to be above normal over East Uttar Pradesh, Gujarat, Karnataka, Madhya Maharashtraand some parts of North East India.