### UNIVERSITY OF AGRICULTURAL SCIENCES, BENGALURU & INDIAN METEOROLOGICAL DEPARTMENT



### GRAMIN KRISHI MAUSAM SEWA AMFU, OFRS, NAGANAHALLI, MYSURU - 570003



Date:14-11-2024

### AGRO-ADVISORY BULLETIN FOR KODAGU DISTRICT

<u>Issued jointly by, UAS, Bengaluru & Indian Meteorological Department</u>

### **Past Weather Data**

I dist it dutilet Buttu							
Parameter	10.11.2024	11.11.2024	12.11.2024	13.11.2024	14.11.2024		
Rainfall (mm)	0	0	0	0	0		
Max. Temp. (°C)	29.9	29.8	29	29.1	36.4		
Min. Temp. (°C)	16.2	16.5	17.4	20	26.3		
Sky condition (Octas)	-	-	1	-	7		
Relative humidity (%) 0830 hours	80	80	74	97	71		
Relative humidity (%) 1730 hours	-	-	1	-	73		
Wind Speed (km/h)	-	-	-	-	0		
Wind Direction	-	-	-	-	0		

Weather forecast for the next five days (From 15-11-2024 to 19-11-2024)						
Parameter	15.11.2024	16.11.2024	17.11.2024	18.11.2024	19.11.2024	
Rainfall (mm)	12	9	7	4	0	
Max. Temp. (°C)	26.5	27.1	27.1	27.2	27.6	
Min. Temp. (°C)	20.2	20	19.9	19.7	19	
Sky condition (Octas)	7	7	5	5	3	
Relative humidity (%) 0830 hours	92	92	93	93	90	
Relative humidity (%) 1730 hours	61	61	60	55	49	
Wind Speed (kmph)	5.9	6	6	7.1	7.6	
Wind Direction	76	73	73	75	71	

### **Forecast Summary**

As forecast received from IMD, cloudy sky with light rainfall may be expected from 15.11.2024 to 19.11.2024in Kodagu district. The day temperature is expected to be 26.5-27.6°C & night temperature is expected 19-20.2°C. The relative humidity in the morning hours is expected to be 90-93% & afternoon relative humidity is expected to be in the range of 49-61%. Wind speed expected to be 5.9-7.6km/hr.

Recommendations to the farmers:						
Crop	Pest/Disease	Damage symptoms	Control measures			
Caparal Advisory						

- Adjust irrigation schedules; reduce watering as light rain helps maintain soil moisture.
- Regularly check soil moisture to determine if additional irrigation is necessary.
- Implement timely weeding, as light rain can stimulate weed growth.
- Use mulch to suppress weeds and retain soil moisture.
- Ensure good airflow around plants to reduce humidity and discourage fungal diseases.
- Apply preventive fungicides for susceptible crops to prevent diseases like blight and rust.
- Apply top dressing or fertilizers, as light rain helps absorb nutrients without risk of runoff.
- Use organic amendments like compost, which integrate well with light moisture.
- Check drainage to prevent waterlogging, even if rain is light.
- Use mulch to retain the moisture from light rain, keeping the soil hydrated longer.

Weather based	advisory	
Crop	Stage	Advisory
Cabbage and	Head formation	Maintain moisture with irrigation if needed; ensure good
cauliflower	stage	drainage to prevent root diseases.
Bean	Pod formation	Monitor for aphids; avoid overhead irrigation to prevent pod
Dean	stage	rot.
Tomato	Fruit development	Use calcium spray to prevent blossom end rot; apply mulch to
Tomato	stage	retain soil moisture.
Red gram	Flowering to pod	Light irrigation beneficial; avoid excess moisture to prevent
Red grain	initiation stage	fungal diseases.
Paddy	Milking stage	Maintain consistent water levels; check for pests like stem
Taddy		borers in humid conditions.
Chilli	Fruit development	Provide moderate irrigation; apply mulch to retain soil moisture.
	stage	
Field bean	Pod development	Avoid over-irrigation; monitor for pest and disease incidents.
Banana	Fruit development	Ensure regular watering; secure plants to prevent wind damage.
	stage	
Turmeric,	Harvesting stage	Harvest during dry spells; dry harvested rhizomes in partial
Ginger		sunlight.
Black pepper	Berry development	Use drip irrigation if needed; avoid water stagnation around
Patron Popper	stage	roots.
Coffee	Berry development	Prune excess foliage for air circulation to prevent fungal issues.
	stage	
Horticultural	Various stages	Provide adequate irrigation; monitor for pest outbreaks; avoid
crops		moisture stress in fruiting crops.
Livestock	Shelter and	Ensure shelter during cloudy, humid days; provide clean, dry
	Feeding	bedding and ventilation.
Sericulture	Rearing stage	Maintain ideal room humidity and temperature; use clean, fresh
		mulberry leaves; monitor for fungal issues.

#### Recommendation to farmers **Crop specific advisory: Crop** Stage Advisory Spray DDVP 76 EC. @0.5 ml./lit water in nursery. 15 days before transplanting around the main field and every 25 rows of cabbage one row of mustard sowing, 15 to 20 **Cabbage** days after cabbage planting another row of mustard sowing. diamond back Head stage Mustard as trap crop. Spray on mustard with 0.5 ml. DDVP moth in a lit. water. During head formation, spray 5 per cent NSKE. Birdpurches may be provided to attract predatory birds. **Tomato** Fruiting stage Spray 1.0ml.Oxydemeton methyl 25 EC in a lit. water. whiteflies Pod formation **Bean Pod borer** Spray 2.0 ml. Malathion 50 EC./ lit. water. stage For late blight of tomato 15 days prior to transplanting Trichoderma and Pseudomonas enriched compost may be incorporated to the soil. For early blight control spray 2.0 g. Mancozeb 75 WP 2.0 g. Maneb OR 2.0 g. Metalaxyl- MZ 72WP. **Tomato Early** OR and late blight Fruiting stage 2.0 g. Dimethomorph + polyram/lit. water. of tomato For control of late blight spray 2.0 g. Metalaxyl - MZ 72WP. OR 2.0 g. Fosetyl al 80 WP OR 2.0 g. Dimethomorph + polyram in a lit. water, 5 weeks after transplanting. Repeat the spray 7th, 9th and 11th weeks after transplanting. 200-250 lit. spray solution required/acre/spray. > During milky stage of the crop; spray Malathion 50 EC. at 2.0 Panicle Rice earhead ml./lit. of water. emergence bug OR stage > Dust 8 - 10 kg. Malathion 5 D./acre during morning hours. Spray any one of the following insecticides per lit. water Imidacloprid 17.8 SL.- 0.5 ml. 1) 2) Thiamethoxam 25 WG.- 0.7 g. 3) Monocrotophos 36 SL.- 1.5ml 4) Chlorpyriphos 20 EC.- 2.0 ml. 5) Buprofezin 25 EC.- 1.4ml. Panicle > Spray solution should reach the base of the plant. **Rice Brown** emergence plant hoppers > Around 400 to 450 lit. spray solution required/acre. stage Granular insecticide kg./ac 1) Carbofuran 3 G- 8.0 2) Phorate 10 G- 5.0 3) Quinalphos 5 G - 12.0

N.B: Drain out the water and apply granules. Two days after

application light irrigation may be provided.

		5.0 g. Trichodermaviridae
Red gram wilt	Flowering to pod initiation stage	OR 3.0 g. Carbendazim + Mancozeb 75 WP.then sown. In wilt endemic areas before sowing enriched Trichoderma FYM incorporated to soil OR Sow wilt resistant red gram variety BRG 5 or Maruthi (ICP 8863).
Red gram Sterility mosaic	Flowering to pod initiation stage	Pull out the infested plants and destroy. 20 - 25, 40 - 45 days after sowing spray 2.5 ml. Dicofol 18.5 EC./lit. water. ICP 7035 sterility mosaic resistant red gram variety.
Banana Leaf spot (Cigatoka)	Fruit development	In endemic areas grow resistant banana variety - Sakkare bale. At the time of planting the rhizomes may treated with any one of the Fungicides /lit. water a)Propiconozole 25 EC 1.0 ml. b)Theiophenate methyl 70 Wdiv 1.0 g. c)Carbendazim 50 Wdiv 1.0 g. d)Metham Sodium (Vapom) - 1.0 g. In Mashy area provide drainage.
Field bean pod borer	Pod development	Dust 10 kg. Fenvalrate 0.4 D. OR Malathion 5 D. per acre during morning hours.
Paddy Leaf folder	Panicle emergence stage	Apply any one of the following insecticides per lit. water  a) Quinalphos 25 EC 2.0 ml.  b) Indoxacarb 14.5 SC 0.5ml.  c) Flubendiamide 48 SC 0.08ml.  d) Flubendiamide 20 WG 0.2 g.  Drain out the water and spray the insecticide. 250 - 300 lit. spray mixture requires per acre.
Paddy Bacterial leaf blight	Panicle emergence stage	25 and 50 DAT add 0.5 g. Streptocycline and 2.5 g. Copper oxychloride 50 WP for a lit. Water and spray. 200 to 250 lit. Spray mixture requires/acre/time.
Ginger Rhizome rot	Harvesting stage	2.0 g. Metalaxyl - MZ 72Wdiv. in a lit. water. Before store of seed material soak them in 3.0 g. Mancozeb 75 Wdiv. in a lit. water for 30 min then dry in shade and store.
Pepper Quick wilt and black rot disease	Berry development stage	Drench 10 lit. fungicide mixture/vine viz., 0.125 per cent Metalaxyl - MZ 72Wdiv.  OR  2 per cent Copper oxychloride 50 Wdiv.  Spray any one of the following fungicide in the month of August - September.  Fungicides  a)1% Boardeaux mixture + 3 % Potassium phosphonate  b)1% Pseudomonas fluroscence.  Incorporate Trichogramma (50 g) enriched compost (5 kg.) to the base of the vine.

Block level weather forecast (From 15-11-2024 to 19-11-2024)							
Madikeri							
Parameter 15.11.2024 16.11.2024 17.11.2024 18.11.2024 19.11.2024							
Rainfall (mm)	17.9	9.4	7.3	3.8	0		
Max. temp (°C)	26.4	26.2	26.4	26.2	26.9		
Min.Temp (°C)	19.5	19.7	19.6	19.2	18.5		
Sky condition (Octas)	7	7	6	5	3		
Relative humidity (%) 0830 hours	94.6	93.3	92.8	91	91		
Relative humidity (%) 1730 hours	59.1	61.7	59.3	60	48		
Wind Speed (kmph)	6.8	6.5	7.8	7	7.2		
Wind Direction	71.6	70.6	68.2	68.7	63.4		

Somvarpet							
Parameter	15.11.2024	16.11.2024	17.11.2024	18.11.2024	19.11.2024		
Rainfall (mm)	17.1	7.4	6.6	3.6	0		
Max. temp (°C)	25.6	26.2	26.2	26.2	26.5		
Min.Temp (°C)	19.2	19.5	19.5	18.9	18.2		
Sky condition (Octas)	7	7	6	5	3		
Relative humidity (%) 0830 hours	94.7	93.7	93	90.7	90.8		
Relative humidity (%) 1730 hours	62.1	60.8	60.8	58.2	48.8		
Wind Speed (kmph)	7.2	7.2	7.9	8.3	7.9		
Wind Direction	95.7	0	0	0	0		

Virajpet						
Parameter	15.11.2024	16.11.2024	17.11.2024	18.11.2024	19.11.2024	
Rainfall (mm)	11.6	10.8	6.6	7	0	
Max. temp (°C)	28.5	28.5	28.5	29	29	
Min.Temp (°C)	20.6	20.6	20.5	20.2	19.8	
Sky condition (Octas)	7	6	6	4	2	
Relative humidity (%) 0830 hours	92.7	93.5	94.5	93.5	88.5	
Relative humidity (%) 1730 hours	51.8	53.1	55.2	52.4	42.9	
Wind Speed (kmph)	6.6	6.1	7.9	7	7.7	
Wind Direction	60.6	61.9	59.9	55.5	52.6	

- Download "DAMINI" app to get early warning on lightening and take precautions based on the alert given by the application.
- ➤ Kindly download "MAUSAM" APP for location specific forecast & warning & "MEGHDOOT" APP for Agromet advisory
- This information is available in the website: mausam.imd.gov.in

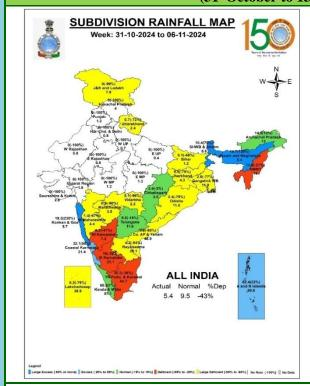
For any information farmers can contact **Dr. C. Ramachandra**, Senior Farm Superintendent/ **Dr. SumanthKumar.G.V**, Technical officer over phone No. 0821-259126/ 9535345814.

AMFU of IMD,

Naganahalli, Mysuru

# वास्तविकवर्षातथाविस्तारितअवधिपूर्वानुमान Realized Rainfall and Extended Range Forecast (वर्षाऔरतापमान) (Rainfall and Temperature)

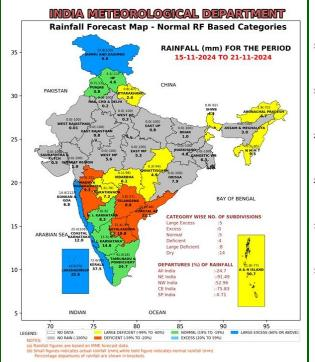
## Realized Rainfall (31stOctober to 13th November,2024)

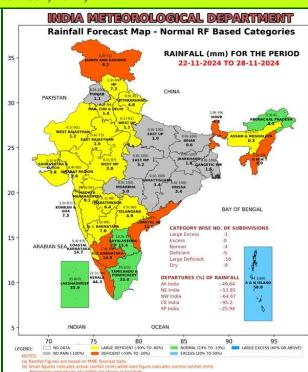




### **Extended Range Forecast System**

Rainfall forecast maps for the next 2 weeks (IC- 13<sup>th</sup>November, 2024) (15<sup>th</sup>to 28<sup>th</sup>November, 2024)



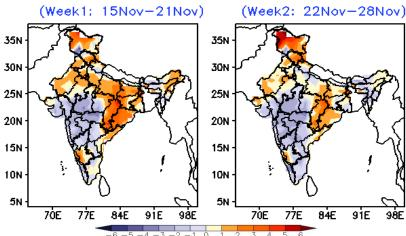


- Week1 (15.11.2024 to 21.11.2024):Rainfall is likely over Jammu & Kashmir, South India and some parts of Maharashtra. Above normal rainfall is likely over western coastal regions of the country.
- Week 2 (22.11.2024 to 28.11.2024):Rainfall is likely over some parts of South India and Andaman & Nicobar Islands.

# Maximum and Minimum temperature anomaly (°C) forecast for the next 2 weeks (IC- 13<sup>th</sup>November, 2024)

(15<sup>th</sup>to 28<sup>th</sup>November, 2024)

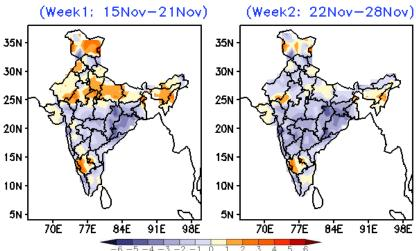




### **Maximum Temperature (Tmax)**

- Week 1 (15.11.2024 to 21.11.2024): Maximum temperature is likely to be above normal over Northwest&East India, Chhattisgarh and parts of Northeast India, Coastal Andhra Pradesh and Karnataka. It is likely to be below normal over Central India and West India.
- Week 2 (22.11.2024 to 28.11.2024): Maximum temperature is likely to be above normal over Chhattisgarh, Coastal Karnataka and parts of Northwest& East India. It is likely to be below normal over Central & West India and parts of South India.

### MME forecast Tmin anomaly (Deg C)



### **Minimum Temperature (Tmin)**

- Week 1 (15.11.2024 to 21.11.2024): Minimum temperature is likely to be above normal over parts of NorthwestIndia, Northeast India and Karnataka. It is likely to be below normal over many parts of Central and East India.
- Week 2 (22.11.2024 to 28.11.2024): Minimum temperature is likely to be below normal over most parts of the country except parts of Jammu & Kashmir, Karnataka and Northeast India.